

TRUSTED BATTERY SOLUTIONS
















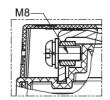


PGFT-12V210-FR 12V210AH @20-hr. 12V 200 AH @10-hr.

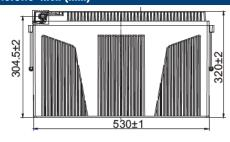
Rechargeable Sealed Lead Acid Battery PG FT – Long Life Front Terminal Series

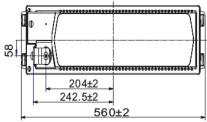
TERMINALS: (mm)

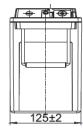
M8:



DIMENSIONS: inch (mm)







- **L**: 22.05 (560) **W**: 4.92 (125)
- H: 12.60 (320 HT: 12.60 (320)

Tolerances are +/- 0.04 in. (+/- 1mm) and +/- 0.08 in. (+/- 2mm) for height dimensions. All data subject to change without notice.

CORPORATE HEADQUARTERS (USA AND INTERNATIONAL EXCLUDING EMEA)

Power-Sonic Corporation

7550 Panasonic Way, San Diego, California 92154

- T: +1 (619) 661 2020
- F: +1 (619) 661 3650
- E: customer-service@power-sonic.com

POWER-SONIC EUROPE LIMITED (EMEA – EUROPE, MIDDLE EAST AND AFRICA)

Case

3 Buckingham Square, Hurricane Way, Wickford, Essex SS11 8YQ

- T: +44 (0)1268 560686
- **F**: +44 (0)1268 560902
- E: salesEMEA@power-sonic.com

FEATURES

- Absorbent Glass Mat (AGM) technology for superior performance
- Superb high-rate discharge characteristics ensures reliable performance in UPS and telecom applications
- Proven valve regulated technology that guarantees safe operation without maintenance
- Rugged impact resistant ABS case and cover flame retardant to UL94-V0
- Thick plate design and efficient gas recombination yield a service life of 10 – 12 years in standby mode
- Front terminal design suited for 19" & 21" cabinets

APPROVALS

- Approved for transport by air. D.O.T., I.A.T.A., F.A.A. and C.A.B. certified
- U.L recognized
- ISO9001:2015 Quality management systems

PERFORMANCE SPECIFICATIONS

I LINI ON MANUE SI LUII IUATIUNS	
Nominal Voltage	12 volts (6 cells)
Nominal Capacity 20-hr. (10.5A to 10.80 volts) 10-hr. (20.0A to 10.80 volts) 8-hr. (24.4A to 10.50 volts) 5-hr. (35.0A to 10.50 volts) 1-hr. (118.1A to 10.02 volts)	210.0 AH 200.0 AH 195.2 AH 175.0 AH 118.1 AH
Approximate Weight	131.1 lbs. (59.5kg)
Internal Resistance (approx.)	3.0 milliohms
Max Discharge Current (10 Sec.)	2000 amperes (5s)
Shelf Life (% of nominal capacity at 68°F (20°C) 1 Month 3 Month 6 Month	97% 91% 83%
Operating Temperature Range Charge Discharge	5°F (-15°C) to 122°F (50°C) -4°F (-20°C) to 140°F (60°C)

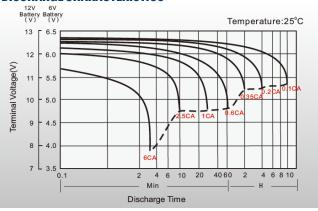
ABS Plastic flame retardant to



PGFT-12V210-FR 12V 210AH @20-hr. 12V 200AH @10-hr.

Rechargeable Sealed Lead Acid Battery PG FT - Long Life Front Terminal Series

DISCHARGE CHARACTERISTICS



CHARGING

Cycle Applications: Apply constant voltage charge at 2.35v/c - 2.45v/c (14.1 - 14.7v for 12v Monobloc) at 20°C. Initial charging current should be set at less than 0.25C Amps. Switch to float charge to avoid overcharging.

"Float" or "Stand-By" Service: Apply constant voltage charge of 2.25v/c - 2.30v/c (13.5 to 13.8 volts for 12v Monobloc at 20°C. When held at this voltage, the battery will seek its own current level and maintain itself in a fully charged condition.

Temperature Compensation: Charging Voltage for both Cyclic and Standby applications should be regulated in relation to ambient temperature. As temperature rises charging voltage should be reduced to prevent overcharge and increased as temperature falls to avoid undercharge.

For further charging information including temperature compensation factors, see Power Sonic Technical Manual,



A whole range of applications including but not limited to:

- UPS
- Telecommunications
- Utility

- Data Center
- · Emergency Lighting

To ensure safe and efficient operation always refer to the latest edition of our Technical Manual, as published on our website.

© 2018. Power-Sonic Corporation. All rights reserved. All trademarks are the property of their respective owners.

All data subject to change without notice. E&O.E

POWER-SONIC EUROPE LIMITED (EMEA - EUROPE, MIDDLE EAST AND AFRICA)

3 Buckingham Square, **Power-Sonic Corporation** 7550 Panasonic Way, San Diego, California 92154

T: +1 (619) 661 2020

F: +1 (619) 661 3650

E: customer-service@power-sonic.com

CORPORATE HEADOUARTERS

(USA AND INTERNATIONAL EXCLUDING EMEA)

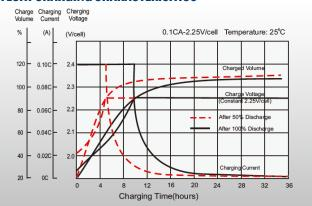
Hurricane Way, Wickford, Essex SS11 8YQ

T: +44 (0)1268 560686

F: +44 (0)1268 560902

E: salesEMEA@power-sonic.com

FLOAT CHARGING CHARACTERISITICS



CHARGERS

Power Sonic offers a wide range of chargers suitable for batteries with a variety of capacities.

Please refer to our website for more information on our switch mode and transformer type chargers.

Please contact our technical department for advice if you have difficulty in locating a suitable charger.

FURTHER INFORMATION

Please refer to our website www.power-sonic.com for a complete range of useful downloads, such as product catalogs, material safety data sheets (MSDS), ISO certification, etc.

