TRUSTED BATTERY SOLUTIONS

















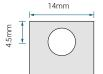
NCP Certificatie

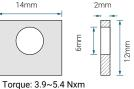
PS-12170NB-FR 12V17.0 AH @ 20-hr. 12V16.0 AH @ 10-hr.

Rechargeable Sealed Lead Acid Battery PS - General Purpose Series

TERMINALS: (mm)

NB2: Tin plated brass post with 'Nut & Bolt' fasteners





FEATURES

- VdS and NCP approved VRLA battery
- Absorbent Glass Mat (AGM) technology for superior performance
- Valve regulated, maintenance free spill proof construction
- Power/volume ratio yielding excellent energy density
- Rugged vibration and impact resistant ABS case and cover flame retardant to UL94-V0
- Gas recombination technology

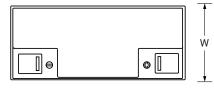
APPROVALS

- Approved for transport by air. D.O.T., I.A.T.A., F.A.A. and C.A.B. certified
- U.L. recognized

PERFORMANCE SPECIFICATIONS

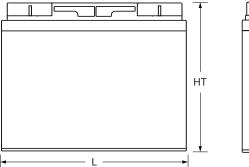
- ISO9001:2015 Quality management systems
- VdS
- NCP

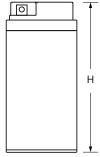
DIMENSIONS: inch (mm)



7.14 (181.5) W: 3.03 (77) H: 6.59 (167.5) **HT:** 6.59 (167.5)

Tolerances are +/- 0.04 in. (+/- 1mm) and +/- 0.08 in. (+/- 2mm) for height dimensions. All data subject





GLOBAL HEADOUARTERS (USA AND INTERNATIONAL EXCLUDING EMEA)

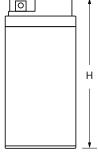
Power-Sonic Corporation 365 Cabela Dr Suite 300, Reno, Nevada 89523

T: +1 619 661 2020

USA

E: customer-service@power-sonic.com

to change without notice



POWER-SONIC EMEA

T NL: + 31 33 7410 700

T UK: +44 1268 560 686

TFR: +33 344 32 18 17

The Netherlands

(EMEA - EUROPE, MIDDLE EAST AND AFRICA)

Smitspol 4, 3861 RS Nijkerk,

Nominal Voltage	12 volts (6 cells)
Nominal Capacity 20-hr. (850mA to 10.50 volts) 10-hr. (1.60A to 10.50 volts) 5-hr. (2.84A to 10.20 volts) 1-hr. (9.76A to 9.00 volts)	17.00 AH 16.00 AH 14.20 AH 9.76 AH
Approximate Weight	12.57 lbs. (5.7 kg)
Internal Resistance (approx.)	16.0 milliohms
Max Short-Duration Discharge Current (10 Sec.)	170.0 amperes
Shelf Life (% of nominal capacity at 68°F (20°C) 1 Month 3 Month 6 Month	97% 91% 83%
Operating Temperature Range Charge Discharge	5°F (-15°C) to 122°F (50°C) -4°F (-20°C) to 140°F (60°C)
Case	ABS Plastic flame retardant to UL94-V0
Power Sonic Chargers	PSC-124000-PC PSC-122000A-C

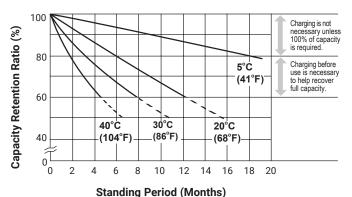
PSC-122000-PC



PS-12170NB-FR12V 17.0 AH @ 20-hr. 12V 16.0 AH @ 10-hr.

Rechargeable Sealed Lead Acid Battery
PS – General Purpose Series

SHELF LIFE & STORAGE



CHARGING

Cycle Applications: Apply constant voltage charge at 2.35v/c - 2.45v/c (14.1 - 14.7v for 12v Monobloc) at 20°C. Initial charging current should be set at less than 0.25C Amps. Switch to float charge to avoid overcharging.

"Float" or "Stand-By" Service: Apply constant voltage charge of 2.25v/c – 2.30v/c (13.5 to 13.8 volts for 12v Monobloc at 20°C. When held at this voltage, the battery will seek its own current level and maintain itself in a fully charged condition.

Temperature Compensation: Charging Voltage for both Cyclic and Standby applications should be regulated in relation to ambient temperature. As temperature rises charging voltage should be reduced to prevent overcharge and increased as temperature falls to avoid undercharge.

For further charging information including temperature compensation factors, see Power Sonic Technical Manual/Power Sonic Charger specifications.

To ensure safe and efficient operation always refer to the latest edition of our Technical Manual, as published on our website. © 2020. Power-Sonic Corporation. All rights reserved. All trademarks are the property of their respective owners. All data subject to change without notice. E&O.E

APPLICATIONS

- General purpose
- Emergency lighting
- Medical
- Fire and security

GLOBAL HEADQUARTERS (USA AND INTERNATIONAL EXCLUDING EMEA)

Power-Sonic Corporation 365 Cabela Dr Suite 300, Reno, Nevada 89523 USA

T: +1 619 661 2020

E: customer-service@power-sonic.com

POWER-SONIC EMEA

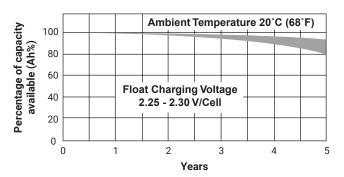
(EMEA - EUROPE, MIDDLE EAST AND AFRICA)

Smitspol 4, 3861 RS Nijkerk, The Netherlands

T NL: + 31 33 7410 700 T UK: + 44 1268 560 686 T FR: + 33 344 32 18 17

E: salesEMEA@power-sonic.com

LIFE CHARACTERISTICS IN STAND-BY USE



CHARGERS

Power Sonic offers a wide range of chargers suitable for batteries with a variety of capacities.

Please refer to our website for more information on our switch mode and transformer type chargers.

Please contact our technical department for advice if you have difficulty in locating a suitable charger.

FURTHER INFORMATION

Please refer to our website **www.power-sonic.com** for a complete range of useful downloads, such as product catalogs, material safety data sheets (MSDS), ISO certification, etc.

